% Always + Usually % Sometimes % Never All questions - rank ordered 14. How often did the hospital staff do everything they could to help you with your pain? 11. How often did you get help in getting to the bathroom or in using a bedpan as soon as you wanted? 9. How often was the area around your room quiet at night? 8. How often were your room and bathroom kept clean? 1. How often did nurses treat you with courtesy and respect? 7. How often did doctors explain things in a way you could understand? 6. How often did doctors listen carefully to you? 5. How often did doctors treat you with courtesy and respect? 3. How often did nurses explain things in a way you could understand? 2. How often did nurses listen carefully to you? 4. After you pressed the call button, how often did you get help as soon as you wanted it? 17. Before giving you any new medicine, how often did hospital staff describe possible side effects in way you could understand? 16. Before giving you any new medicine, how often did hospital staff 50 tell you what the medicine was for? 100 13. How often was your pain well controlled? 0 20 40 60 80 100

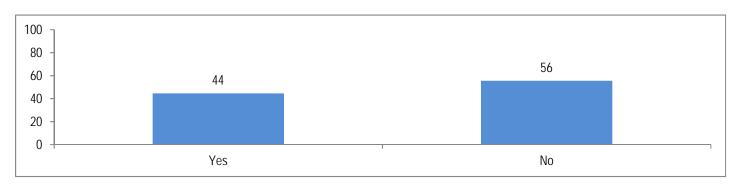
Number Surveyed: 9

Detailed Data	Top 2 Box	Always	Usually	Sometimes	Never
All Questions Average	81	74	7	12	7
How often did nurses treat you with courtesy and respect?	100	89	11	0	0
2. How often did nurses listen carefully to you?	89	89	0	11	0
3. How often did nurses explain things in a way you could understand?	89	89	0	11	0
4. After you pressed the call button, how often did you get help as soon as you wanted it?	83	83	0	17	0
5. How often did doctors treat you with courtesy and respect?	89	89	0	11	0
6. How often did doctors listen carefully to you?	89	89	0	11	0
7. How often did doctors explain things in a way you could understand?	89	78	11	11	0
8. How often were your room and bathroom kept clean?	100	89	11	0	0
9. How often was the area around your room quiet at night?	100	88	13	0	0
11. How often did you get help in getting to the bathroom or in using a bedpan as soon as you wanted?	100	100	0	0	0
13. How often was your pain well controlled?	0	0	0	100	0
14. How often did the hospital staff do everything they could to help you with your pain?	100	50	50	0	0
16. Before giving you any new medicine, how often did hospital staff tell you what the medicine was for?	50	50	0	0	50
17. Before giving you any new medicine, how often did hospital staff describe possible side effects in way you could understand?	50	50	0	0	50

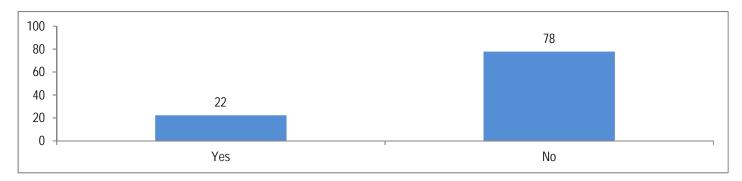
Trend Information		3Q 2016 Top 2 Box	2Q 2016 Top 2 Box	1Q 2016 Top 2 Box	+/- Trend
All Questions Average	81	82	91	92	-1
How often did nurses treat you with courtesy and respect?	100	91	100	100	9
2. How often did nurses listen carefully to you?	89	91	100	100	-2
3. How often did nurses explain things in a way you could understand?	89	82	100	100	7
4. After you pressed the call button, how often did you get help as soon as you wanted it?	83	80	100	100	3
5. How often did doctors treat you with courtesy and respect?	89	91	100	89	-2
6. How often did doctors listen carefully to you?	89	91	100	89	-2
7. How often did doctors explain things in a way you could understand?	89	91	100	89	-2
8. How often were your room and bathroom kept clean?	100	100	100	100	0
9. How often was the area around your room quiet at night?	100	90	75	89	10
11. How often did you get help in getting to the bathroom or in using a bedpan as soon as you wanted?	100	80	100	100	20
13. How often was your pain well controlled?	0	80	0	100	-80
14. How often did the hospital staff do everything they could to help you with your pain?	100	80	100	80	20
16. Before giving you any new medicine, how often did hospital staff tell you what the medicine was for?	50	60	100	83	-10
17. Before giving you any new medicine, how often did hospital staff describe possible side effects in way you could understand?	50	40	100	67	10

Hospital Experience

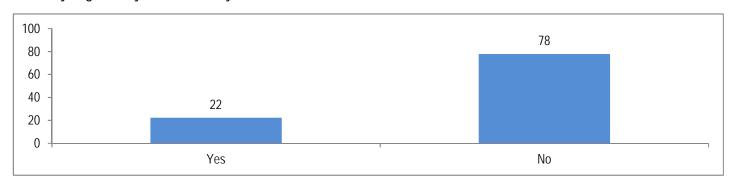
10. Did you need help getting to the bathroom or using a bedpan?



12. Did you need medicine for pain?

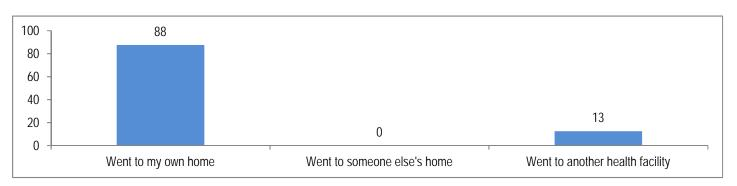


15. Were you given any medicine that you had not taken before?

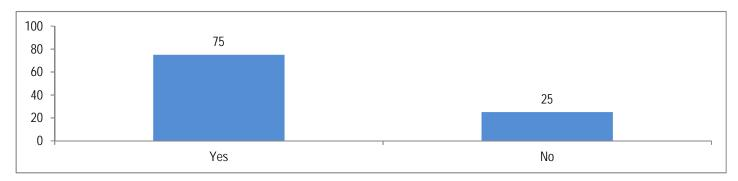


When you left the hospital

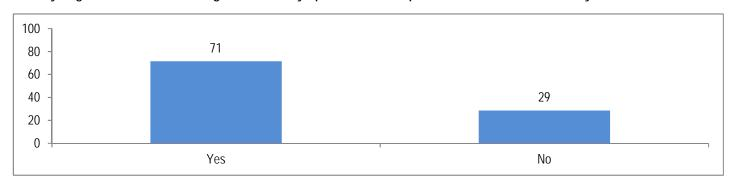
18. After you left the hospital, what did you do?



19. Did hospital staff talk with you about whether you would have the help you needed when you left?

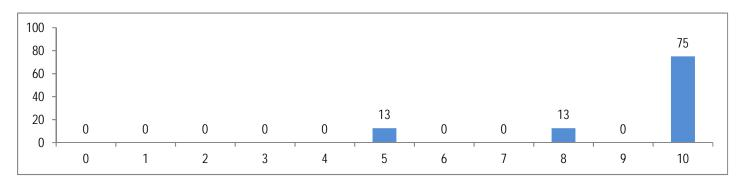


20. Did you get information in writing about what symptoms or health problems to look out for when you left?

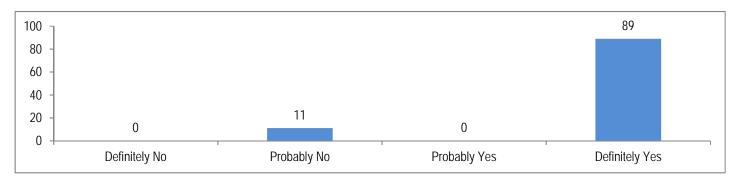


Overall

21. Overall rating of the hospital

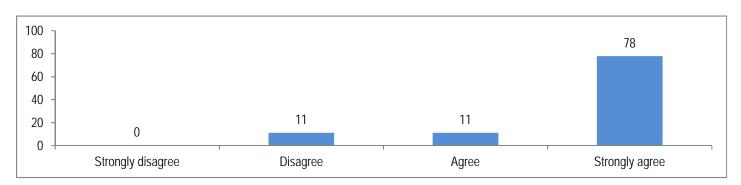


22. Would you recommend this hospital to your friends and family?

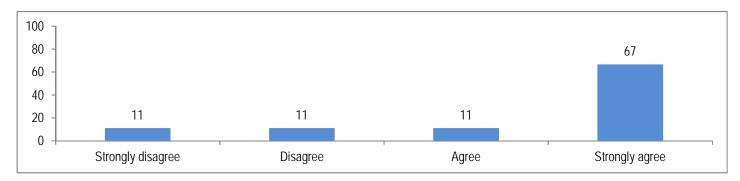


Understanding your care when you left the hospital

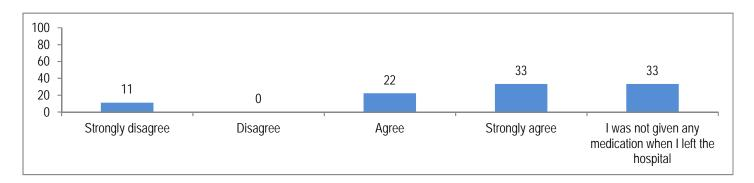
23. Staff took preferences into account in deciding what my needs would be when I left



24. I had a good understanding of the things I was responsible for in managing my health

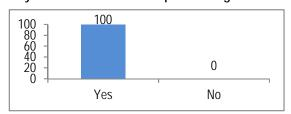


25. I clearly understood the purpose for taking each of my medications

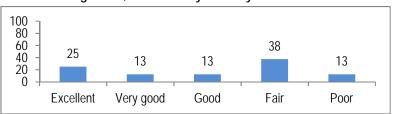


About You

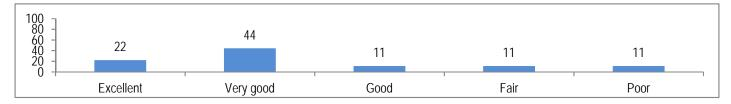
Were you admitted to this hospital through the ER?



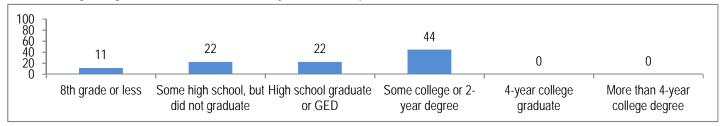
In general, how would you rate your health?



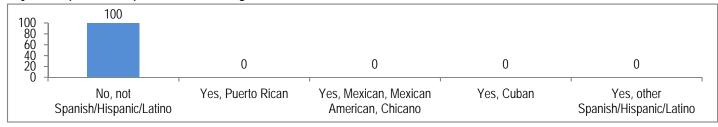
How would you rate your overall mental or emotional health?




What is the highest grade or level of school that you have completed?



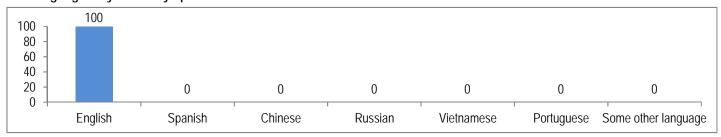
Are you of Spanish, Hispanic or Latino origin or descent?



What is your race? (Counts presented - multiple choice option)



What language do you mainly speak at home?



Number Surveyed: 9

HCAHPS Survey

Measures Reported to CMS

A Note About HCAHPS "Boxes" HCAHPS results are publicly reported on Hospital Compare as "top-box," "bottom-box" and "middle-box" scores.

The "top-box" is the most positive response to HCAHPS survey questions. The "top-box" response is "*Always*" for six HCAHPS composites (Communication with Nurses, Communication with Doctors, Responsiveness of Hospital Staff, Pain Management, Communication about Medicines, and Care Transition) and two individual items (Cleanliness of Hospital Environment and Quietness of Hospital Environment), "*Yes*" for the seventh composite, Discharge Information, "*'9' or '10' (high)*" for the Overall Hospital Rating item, and "*Would definitely recommend*" for the Recommend the Hospital item.

The "bottom-box" is the least positive response category for HCAHPS measures. The "bottom-box" response is "Sometimes or never" for six HCAHPS composites (Communication with Nurses, Communication with Doctors, Responsiveness of Hospital Staff, Pain Management, Communication about Medicines, and Care Transition) and two individual items (Cleanliness of Hospital Environment and Quietness of Hospital Environment), "No" for the seventh composite, Discharge Information, "'6' or lower (low)" for the Overall Hospital Rating item, and "Would not recommend" for the Recommend the Hospital item.

The "middle-box" captures intermediate responses to HCAHPS survey items. The "middle-box" response is "*Usually*" for six HCAHPS composites (Communication with Nurses, Communication with Doctors, Responsiveness of Hospital Staff, Pain Management, Communication about Medicines, and Care Transition) and two individual items (Cleanliness of Hospital Environment and Quietness of Hospital Environment), "*'7' or '8' (medium)*" for the Overall Hospital Rating item, and "*Would probably recommend*" for the Recommend the Hospital item. There is no "middle-box" response in the Discharge Information composite.

Composite Measures				CMS December 2016 Report (April 2015 - March 2016 Discharges)		
	Top Box = Always	Bottom Box = Sometimes/Never Middle Box = Usually		MT Top Box	US Overall Top Box	
Communication with nurses (Q1, Q2, Q3)	89	7	4	80	80	
Communication with doctors (Q5, Q6, Q7)	85	11	4	83	82	
Responsiveness of hospital staff (Q4, Q11)	92	8	0	75	69	
Pain management (Q13, Q14)	25	50	25	72	71	
Communication about medicines (Q16, Q17)	50	50	0	63	65	
Discharge information (Q19, Q20)	73	27		87	87	
Care Transition (Q23, Q24, Q25)	65	17	19	53	52	

Individual Items	ividual Items				CMS December 2016 Report (April 2015 - March 2016 Discharges)		
	Top Box = Always	Bottom Box = Sometimes/Never	Middle Box = Usually	MT Top Box	US Overall Top Box		
Cleanliness of hospital environment (Q8)	89	0	11	74	74		
Quietness of hospital environment (Q9)	88	0	13	63	62		

Global Items				CMS December 2016 Report (April 2015 - March 2016 Discharges)		
	Top Box = High	Bottom Box = Low	Middle Box	MT Top Box	US Overall Top Box	
Overall rating of hospital (Q21)	75	13	13	71	72	
Willingness to recommend hospital (Q22)	89	11	0	71	72	